

Department of Health

National Trainee Registration – HPL



Table of Content

1. INTRODUCTION	4
2. ACCESS THE SERVICE THROUGH TAMM PORTAL	4
2.1. HEALTH SERVICE MODULE & DASHBOARD	5
2.2. Applying on the Service	8



1.Introduction

• This guide provides detailed instructions for national trainees on the process of applying for a trainee certificate via the TAMM Interactive Application Interface.

• The upcoming sections provide a comprehensive guide on initiating registration through TAMM.



2. Access the service through TAMM portal.

• Applicants can easily access the service by navigating to the TAMM portal, selecting 'Services', and then choosing 'Workspaces'.

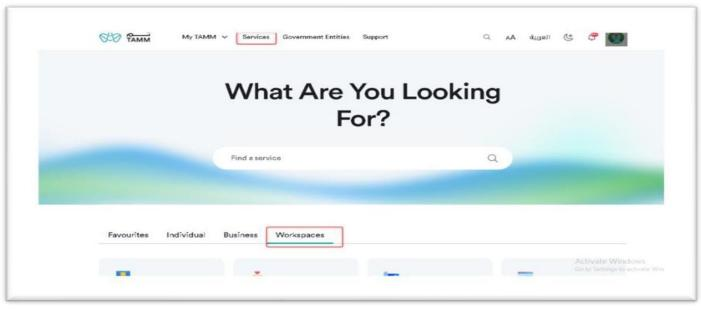


Figure 1: Applicant Home Page



2.1. Health Service Module & dashboard

- Upon selecting 'Services' and then 'Workspaces' on the portal, applicants will find the Health Services module readily available.
- Once the Health Services section is accessed, applicants will be able to access the Health Professional Licensing module.
- In the Health Professional Licensing section, applicants will have the option to access a 'New Request' button, facilitating the initiation of their application process.

Check figure 2&3



Favourites Individual Bu	siness Workspaces		
	ð		12
Police and Traffic Services	CPC Dashboard View POD marriage Request.	Trade Licences Dashboard	DCT Events Licensing Services
View and manage your traffic profile information, and perform drivers licence, vehicles, traffic fines and public services of Abu Dhabi Police.		View your licences, requests, and drafts, in addition to a set of tools and features.	Through the workspace, you can manage your profile, venues and participants, applications, and receive updates of the latest event circulars.
*	*		-
ZHO Dashboard	Health Services	ACTVET Dashboard	Customs Dashboard
Manage POD marriage and training request.	View, track statuses, and apply to DoH services from your dashboard	View, track statuses, and apply to ACTVET services from your dashboard.	View, track and manage customs requests from your Customs Dashboard, civate V

Figure 2 Health Services



My TAMM V Services	Government Entities Supp	port	α,	AA	العربية	٢	æ	9
Drug You can manage all your associated drug codes		Drug Coding You can manage all your associated dro	ug codes					
Medical Board All related approvals form DoH Medical Board Committee		Medical Education and Menage all Continuous Medical Educa						
Healthcare Professional Licences Manage all related aspects of your professional (s) license		Public Services	tion					Windows

Figure 3: Healthcare Professional Licenses



2.2 Applying for the Service

• To begin a new service request, the applicant needs to click on the 'New Request' button, followed by selecting the option 'Registration of a new License for a Healthcare Professional'.

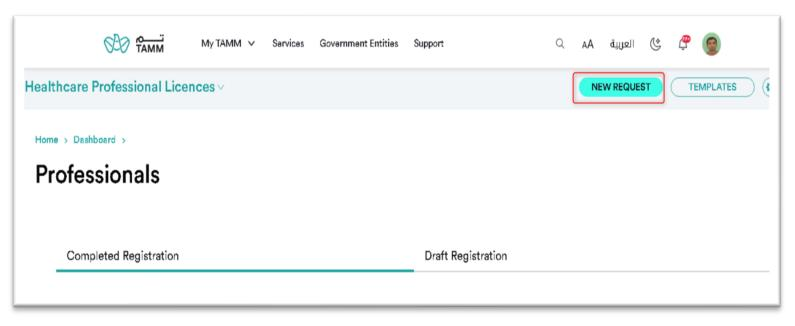


Figure 4: New Request



	My TAMM 🗸 Service	s Government Entities	Support	Q	AA	العربية	٢	æ	0
Registration of New Licent	ce for a Healthcare Profes	sional							
Re-registration of Healthca	are Professional Licence								
Request for Issuing Death	Certificate								
Request to Modify Death (Certificate Information								

Figure 5: Service Link



- Applicants are required to choose the request type labeled "Trainee Certificate". Upon this selection, a dropdown list specifying different trainee types will become available for further selection.
- To continue, the applicant must click on the "Next" button.

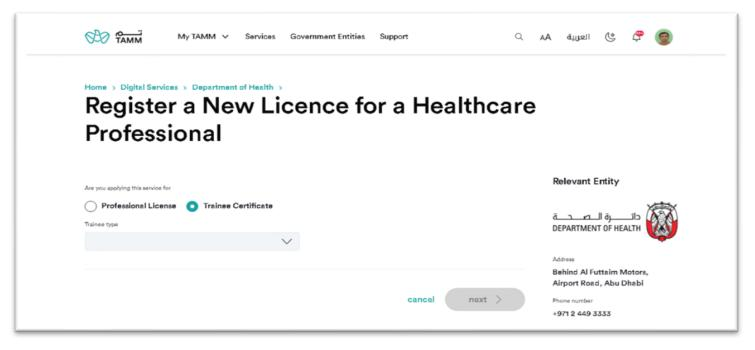


Figure 6: Request Type



₩у ТАММ ~	Services Government Entities Support	ې العربية 🗛 ک 🗐
-	v Licence for a Healt	thcare
Professional		
Are you applying this service for		Relevant Entity
Professional License Trainee Ce Trainee type	rtificate	دائـــــرة الـــمـــدــة DEPARTMENT OF HEALTH
Observer		^{Address} Behind Al Futtaim Motors, Airport Road, Abu Dhabi
Gap of Practice Clinical Training	cancel	next > Phone number +971 2 449 3333
		Website Activate Window https://doh.gov.ae ^j ^o to Settings to activ

Figure 7: Trainee Type



Applicant information:

- Applicants are required to complete the following section to successfully submit their request.
- The applicant is required to enter their **First Name and Last Name** in both Arabic and English in the designated fields.

Request type	Trainee Certificate	
		Process
Name		Select request type
I The name must match the name in the	e passport.	2 Complete The Profile Details
		3 Complete your trainee details
First Name (English)	Middle Name (English) (Optional)	Complete The Professional Licence Details
Last Name (English)		5 Upload Documents
		6 Review Your Application
First Name (Arabic)	Middle Name (Arabic) (Optional)	Application Approval
Last Name (Arabic)		Relevant Entity Activate Windo
		Go to Settings to act

Figure 8: Name Section



Personal Details

• The applicant must provide essential personal information, including Gender, Date of Birth, Nationality, Country of Birth, and Current Location, as well as specify if they are a Child of a UAE Mother.

Visa (Optional)		Sponsor by (Optional)		Hide details
Visa details				Open Closes at 3:00 pm ∨
United Arab Emirates	\sim	🔵 Yes 🧿 No		Office hours
Currently Locating At		Child of UAE Mother?		Email support@doh.gov.ae
Select	\sim	Select	\sim	https://doh.gov.ae/
Nationality		Country of Birth		Website
Select	\sim	DDMMYYYY	Ë	+971 2 449 3333
Gender		Date of Birth		Airport Road, Abu Dhabi
784199547516825				Address Behind Al Futtaim Motors,
Emirates ID (Optional)				· · · · · · · · · · · · · · · · · · ·
Personal Details				دائـــــرة الــصــحـــة DEPARTMENT OF HEALTH

Figure 9: Personal Details Section



Visa Details

• Completing the Visa Details section is optional and not mandatory for the application process.

Visa details	
Visa (Optional)	Sponsor by (Optional)

Figure 10: Visa Details



Contact & Address Details

• The applicant must provide the necessary contact and address details, such as Email Address, Mobile Number, City, Emirate, and Address.

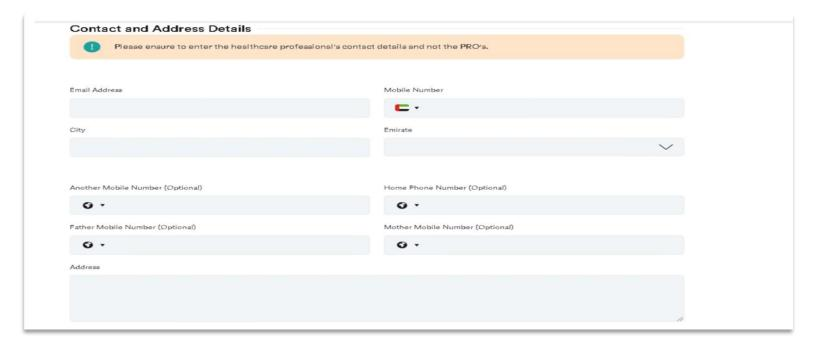


Figure 11: Contact & Address Details



Passport Details

- The applicant is required to enter specific personal details, including Passport Number, Place of Passport Issuance, Date of Passport Issuance, and Passport Expiry Date.
- To continue, the applicant must click on the "Next" button.

🕅 тамм му тамм му	Services Government Entities Support	🗳 🌑 العربية 🗛 🤇
Passport Details		
Passport Number	Passport Issuance Place	
	Select	\sim
Passport Issue Date	Passport Expiry Date	
DDMMYYYY	DDMMYYYY	Ė
< back	cancel	next >

Figure 12: Passport Details



Complete your training details

• The applicant needs to provide comprehensive training-related information such as Student Level, Student University Email, Student University ID, Name of University, Country of University, College, Duration of Training (in weeks), Proposed Start Date, Proposed End Date, and Type of Sponsoring Facility.

Complete	your traine	ee details			Process
	/				🥑 Select request type
Student level			Student University Email		
		\sim			Complete The Profile Details
Student University ID			University name		Complete your trainee details
				\sim	 Complete The Professional Licence Details
University Country			College		Licence Details
		\sim			5 Upload Documents
Duration of the training in W	eeks		Proposed Start Date		6 Review Your Application
-	0	+	DDMMYYYY	Ë	7 Application Approval
Proposed End Date					
DDMMYYYY		Ë			Relevant Entity
Sponsoring Facility Type					
		\vee			دائــــــرة الـــصــحـــة DEPARTMENT OF HEALTH

Figure 13: Training Details



Add Training Certificate Details

- This section is optional, where the applicant can provide details of any existing Training Certificate, if applicable. This includes information such as Facility Name, Country of Facility, Designation during Training, Training Start Date, Training End Date, and the Department that approved the training.
- It is essential for the applicant to click the "Save" button to ensure that all entered information is successfully saved.
- To continue, the applicant must click on the "Next" button.

Check figure 14



ate Details		Relevant Entity
Country	\vee	دائـــــرة الــــــــة DEPARTMENT OF HEALTH
Training Start Date	Ê	Address Behind Al Futtaim Motors,
Approved Department		Airport Road, Abu Dhabi
Ë		Phone number +971 2 449 3333
	cancel Save >	Website https://doh.gov.ae/ Email support@doh.gov.ae Activate Wind
	Training Start Date DDMMYYYY Approved Department	Country Training Start Date DDMMYYYY Approved Department

Figure 14: Training Certificate Details



Professional Class

- The applicant is required to fill in essential Professional Class information, including Category, Major, and Profession.
- To continue, the applicant must click on the "**Next**" button.

Professional Class				Process Select request type
Category		Major		🧭 Complete The Profile Details
Select	\sim	Select	\checkmark	Complete your trainee details
Profession				Complete The Professional
Select	\sim			Licence Details
Training facility details Facility type	~			 6 Upload Documents 6 Review Your Application 7 Application Approval
				Relevant Entity
< back			cancel next >	cli الــــــة DEPARTMENT OF HEALTH: والمسحــة Go to Sat

Figure 15: Professional Class



Training Facility Details

- The applicant must select the required Training Facility by choosing a Facility Type. Once this is selected, a list of available facilities will be automatically populated in the Facility dropdown menu for further selection.
- To continue, the applicant must click on the "Next" button.

TAMM	My TAMM 🗸	Services	Government Entities	Support	Q	AA	العربية	٢	æ	9
Professional Class —						Pro	OCESS Select r	equest	type	
Category			Major				Comple	te The F	Profile I	Details
Consultant Dentist		\sim	Observer		\sim	0	Comple details	te your	trainee	
Profession						4	Comple	te The l	Professi	ional
Conservative Dentistry		\sim				Ŭ	Licence			Una
Training facility detai	Is					5	Upload	Docum	ents	
Facility type			Select facility			6	Review	Your Ap	plicatio	H1
Hospital		\sim			\sim	7	Applica	tion App	proval	
						Rel	levant E	ntity		
< back				cancel nex	xt >	ā	PARTMEN	رة ال		X

Figure 16: Training Facility Details



Required Documents:

- The required attachments will vary based on the student's grade and whether they have selected 'Child of UAE Mother'. In addition to common documents.
- For uploading attachments, the applicant should follow these steps:
 - 1. Click on the "Select File" link.
 - 2. Select the desired document from their files.

Required Documents			Complete your train	nee details
Candidate Birth Certificate	EID Copy		O Complete The Profe	Inneise
Select File or drop file(s) here	Select File or drop file(s) here		Licence Details	
File types .jpg .pcff .png Max. 15 MB per 1	le Filetypes.jpg.pdf.png	Max. 15 MB per file	6 Upload Documents	
Family Book for UAE nationals and children of UAE mothers	High Secondary School Certificate		6 Review Your Applic	stion
Select File or drop file(s) here	Select File or drop file(s) here		(7) Application Approv	al
File types jpg .pdf .png Max. 15 MB per 1	le Filetypes jpg pdf png	Max. 15 MB per file		
Mother Passport	Nomination Letter from the training facility and the u	niversity	Relevant Entity	
Select File or drop file(a) here	Select File or drop file(s) here		الاست الحسيد ا	1
File types jpg. pdf. png Max. 15 MB per i	le Filetypes.jpg.pdf.png	Max. 15 MB per file	DEPARTMENT OF HEALTH	
Passport copy	Passport size photograph		Address	
Select File or drop file(s) here	Select File or drop file(s) here		Behind Al Futtaim Motor Road, Abu Dhabi	s, Airport
File types .jpg.pdf.png Max. 15 MB per i	le Filetypes jpg jpg	Max. 15 MB per file	Phone number	
Recent CV			+9712 449 3333	
Select File or drop file(s) here			Website	
approve that on on one studied tights			https://doh.gov.ae/	Activa
File types jpg pdf png Max. 15 MB peri	le		Email	Go to S

Figure 17: Required Documents



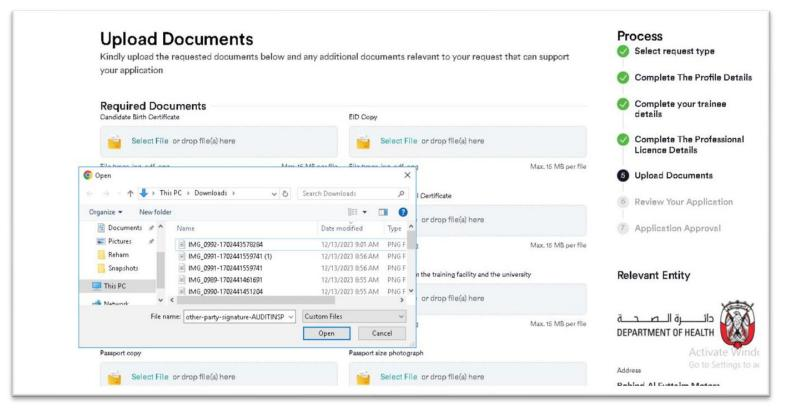


Figure 18: Add Document



Review Page:

- On the 'Review Page', the applicant is given the opportunity to make any final edits to their information before finalizing the application.
- To continue, the applicant must click on the "Next" button.

Applicant Details Full Name (English) Full Name (Arabic) Date of Birth Gender Nationality United Arab Emirates Country of Residence United Arab Emirates City Address Abu Dhabi Country of Birth Germany Passport Number Passport Issue Date Passport Expiry Date	
Full Name (Arabic) Date of Birth Gender Nationality United Arab Emirates Country of Residence United Arab Emirates City Dubai Address Abu Dhabi Country of Birth Germany Passport Number Passport Iasue Date	Complete your trainee
Full Name (Arabic) Date of Birth Gender Nationality United Arab Emirates Country of Residence United Arab Emirates City Dubai Address Abu Dhabi Country of Birth Germany Passport Number	details
Date of Birth Gender Nationality United Arab Emirates Country of Residence United Arab Emirates City Dubai Address Abu Dhabi Country of Birth Germany Passport Number Intervention	Complete The Professional
Gender United Arab Emirates Nationality United Arab Emirates Country of Residence United Arab Emirates City Dubai Address Abu Dhabi Country of Birth Germany Passport Issue Date Image: Country of Co	Licence Details
Gender United Arab Emirates Nationality United Arab Emirates Country of Residence United Arab Emirates City Dubai Address Abu Dhabi Country of Birth Germany Passport Number	Upload Documents
Nationality United Arab Emirates Country of Residence United Arab Emirates City Dubai Address Abu Dhabi Country of Birth Germany Passport Number	6 Review Your Application
Country of Residence United Arab Emirates City Dubai Address Abu Dhabi Country of Birth Germany Passport Number	7 Application Approval
City Dubsi Address Abu Dhabi Country of Birth Germany Pasaport Number Image: Country of Birth Pasaport Iasue Date Image: Country of Birth	
Address Abu Dhabi Country of Birth Germany Passport Number	Relevant Entity
Country of Birth Germany Passport Number Passport Issue Date	المحمد المراجع
Passport Number Passport lasue Date	DEPARTMENT OF HEALTH
Passport issue Date	Address
Passport issue Date	Behind Al Futtaim Motors,
	Airport Road, Abu Dhabi
	Phone number +971 2 449 3333
Passport Expiry Date	Website
	https://doh.gov.ac/
Passport Issuance Place United States of America	Email Activate Wind
	support@doh.gov.se Go to Settings to a

Figure 19: Review Page



• It's essential for the applicant to read and acknowledge the terms and conditions by ticking the checkbox prior to submitting their request.

	Recent CV	142 kb	
1000000496 (1).jpg	Passport size photograph	324 kb	
IMG_0991-1702441559741.png	Passport copy	142 kb	
IMG_0989-1702441461691.png	Nomination Letter from the training facility and the university	144 kb	
IMG_0989-1702441461691.png	Mother Passport	144 kb	
IMG_0991-1702441559741.png	High Secondary School Certificate	142 kb	
IMG_0990-1702441451204.png	Family Book for UAE nationals and children of UAE mothers	100 kb	
IMG_0989-1702441461691.png	EID Copy	144 kb	
IMG_0992-1702443578284.png	Candidate Birth Certificate	67 kb	

Figure 20: Terms & Conditions



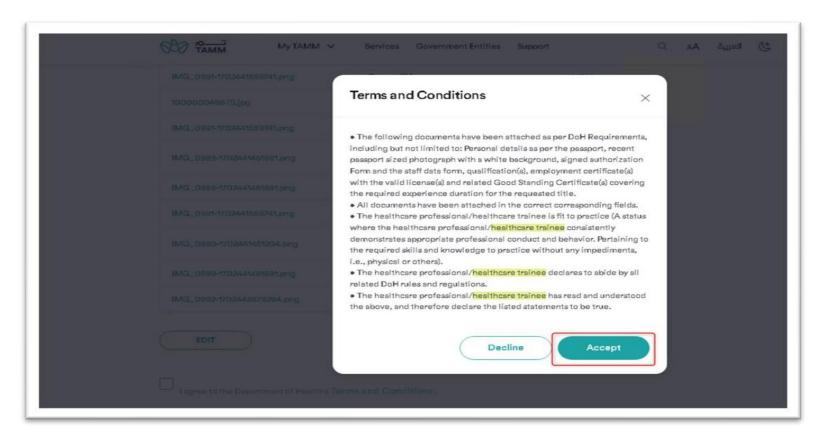


Figure 21: Terms & Conditions-Accept



• Once the terms and conditions are accepted, the applicant must click on the "Next Button" to proceed with submitting their application.

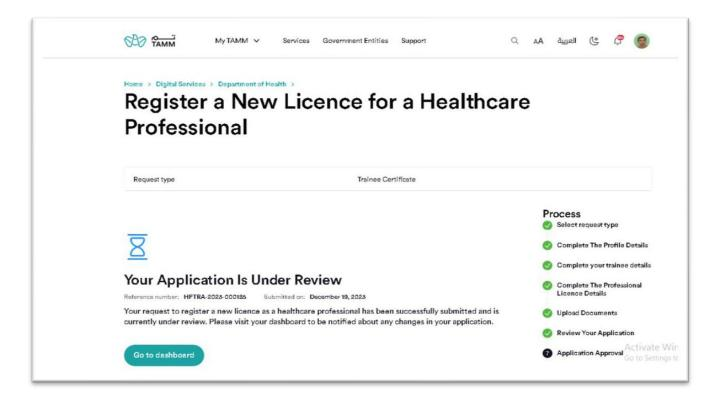


Figure 22: Request submission



• Following the approval from the CME Officer, the applicant will gain access to their training certificate via the TAMM Dashboard.

_	Completed Registration			Dr	raft Regist	ration				
	Professionals									
C	Actions V 6 Last update: 2	0 December 2023, 11:44AM							Q See	irch
,	Professional Name 🌲	Professional Licence 🌲	Facility Name 🌲	Category \$	Major 👙	Profession 🍦	Status ≬	lssue Date 🌲	Expiry Date 🎄	Act
				Allied Health Care	Intern	Aesthetician	Trainee - Active	14 December, 2023	22 December, 2023	
L				Care			Active	2025	2025	ne

Figure 23: Outputs



Healthcare P	rofessional Licences ~		NEW REQUEST TEMPLATES
Back Output	ts		
Prol	1 1032 Traines-Active Isssion Aesthetician sgory Allied Health Care		
	Name	Report Type	
	Trainee Certificate	Report	

Figure 24: Training Certificate Link



• Upon choosing the 'Output Report' option, a list of available reports will be displayed. When the applicant selects the 'Trainee Certificate' from this list, it will become accessible for downloading.

Trainee Profile ID TA0024 Trainee Registration HPTRA-2023-000138 Namber Image: Second Status Trainen Title Allied Health Care-Intern-Acupuncture Practitioner Image: Second Status Registration Status Trainee - Active Nationality Russia Nationality Russia Sponsoring Facility Image: Second Status Training Facility Image: Second Status This registration certificate was printed on 20/12/2023, its contents may change at any time it is in the discretion of the authority/organization to require an up-to-date copy. Any change in Sponsoring Facility License/Training Facility License status will invalidate the additional transaction UAE laws rules and regulations. This registration certificate dose not authorizes the holder's name here in name to practice the profession as indicated in ac UAE laws rules and regulations. The registration certificate will be considered as expired once not renewed from its training end date. Image: Second Status Image: Second Status This registration certificate will be considered as expired once not renewed from its training end date. <th></th> <th>Training registratio سجيل طالب مندرب</th> <th>شهادة :</th> <th>DEPARTMENT OF HEALTH</th>		Training registratio سجيل طالب مندرب	شهادة :	DEPARTMENT OF HEALTH
Number Image: Status Allied Health Care-Intern-Acupuncture Image: Status	ofile ID	TA00	24	فرطف المتدرب
Training Title Allied Health Care Intern-Accupuncture Practitioner Practitioner Practitioner Active Image: Practitioner Basiconality Registration Status Trainee - Active Image: Practitioner Basiconality Image: Practitioner Basiconality Nationality Russia Image: Practitioner Basiconality Image: Practity Basiconality Practitioner Basiconality Imag		HPTRA-2023-000138		مر سجل المدرب
Practitioner Production Registration Status Trainee - Active Jule - v_puse Nationality Russia Jule - v_puse Training Facility Lurge Image: Active - Vale - Val				لاسم
Nationality Russia Lussi Training Facility	Allied H		المهن الصحية المعاونة-مندرب امتيار-ممارس إبر صبنية	سمى التدريب
Training Facility Image: Constraint of the second sec	n Status	Trainee - Active	متدرب - فعال	اله التسجيل
Sponeoring Facility Image: Control of the system of the syst		Russia	روسيا	جلسية
Training Starting Date 07/11/2023 Training End Date 30/11/2023 This registration certificate was printed on 20/12/2023, its contents may change at any time it is in the discretion of the authority/organization to require an up-to-date copy. Any change in Sponsoring Facility License/Training Facility License status will invalidate the additional transaction This registration certificate dose not authorizes the holder's name here in named to practice the profession as indicated in an UAE laws rules and regulations. The registration certificate will be considered as expired once not renewed from its training end date.	clity	L		والعبد
Training End Date 30/11/2023 This registration certificate was printed on 20/12/2023, its contents may change at any time it is in the discretion of the authority/organization to require an up-to-date copy. Any change in Sponsoring Facility License/Training Facility License status will invalidate the additional transaction This registration certificate dose not authorizes the holder's name here in named to practice the profession as indicated in ac UAE laws rules and regulations. The registration certificate will be considered as expired once not renewed from its training end date.	Facility	C		منهاة الكفيلة
This registration certificate was printed on 20/12/2023, its contents may change at any time it is in the discretion of the authority/organization to require an up-to-date copy. Any change in Sponsoring Facility License/Training Facility License status will invalidate the additional transaction This registration certificate dose not authorizes the holder's name here in name to practice the profession as indicated in ac UAE laws rules and regulations. The registration certificate will be considered as expired once not renewed from its training end date.	arting Date	07/11/2	023	ريخ بدء الدريب
authority/organization to require an up-to-date copy. Any change in Sponsoring Facility License/Training Facility License status will invalidate the additional transaction This registration certificate dose not authorizes the holder's name here in named to practice the profession as indicated in ac UAE laws rules and regulations. The registration certificate will be considered as expired once not renewed from its training end date.	nd Date	30/11/2	023	ريخ انتهاء التدريب
مح شهادة التسجيل هذه لمساهبها الملكور. هذا بمز اولة المهنة كما هو موضح وفقًا لقواعد ولوائح قوانين دولة الإمارات العربية المتحدة. تظل شهادة التسجيل سارية حتى تاريخ انتهاء التدريب المشار. إليهم ما لم يتم إلغاؤ ها أو تطبقها لسبب علجل.		authority/organization to require cility License/Training Facility Licen porizes the holder's name here in na	an up-to-date copy. se status will invalidate the additional tran imed to practice the profession as indicate	isactions.

Figure 25: Trainee Certificate